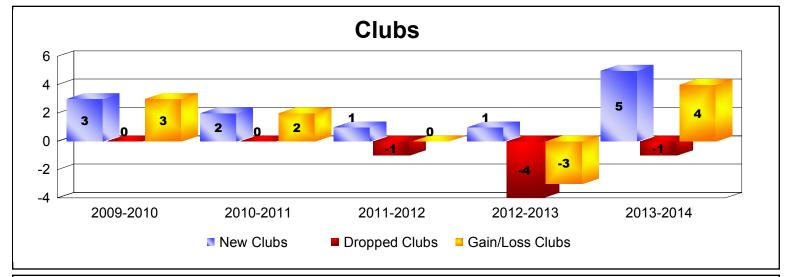
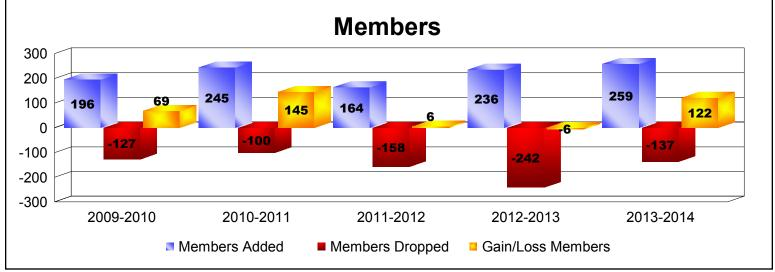
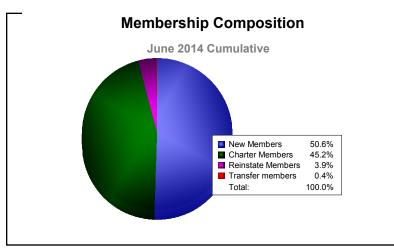
District F 4

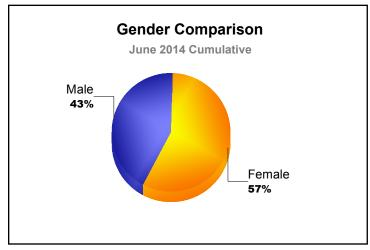
As of June 2014 Cumulative

Year	New Clubs	Dropped Clubs	Gain/ Loss Clubs	New Members	Charter Members	Reinstate Members	Transfer Members	Total Member Added	Total Members Dropped	Gain/ Loss Members
2009-2010	3	0	3	122	61	13	0	196	-127	69
2010-2011	2	0	2	175	59	9	2	245	-100	145
2011-2012	1	-1	0	97	46	17	4	164	-158	6
2012-2013	1	-4	-3	162	48	20	6	236	-242	-6
2013-2014	5	-1	4	131	117	10	1	259	-137	122
Average	2	-1	1	137	66	14	3	220	-153	67









MBR0065 Page 1 of 1 9/2/2014 12:32:36PM